Appendix A: Garden Bin Waste Consultation Analysis

- 1.01 The Chargeable Garden Waste (CGW) consultation event ran for a period of 10 weeks between the dates of 13th September 2017 and 19th November 2017. During this exercise the Council received 4,031 responses, 4.3% of the districts population¹.
- 44% of respondents were aged 60 to 74 with an equal spread between those respondents aged 45 to 59 (23.3%) and 74+ (22.3%). Under 25s were the most under-represented group who contributed 0.2% of received responses. This is shown in chart 1.

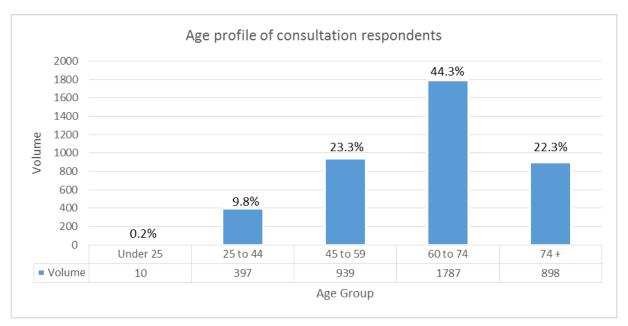


Chart 1: Age profile of respondents

1.03 Chart 2 shows the location of the residents who completed the consultation exercise. Dunholme and Welton provided the most consultation responses with 473 (11.6%) closely followed by Caistor and Yarborough with 393 (10.9%). The ward of Keelby produced the fewest response rate with one consultation responses received from this ward.

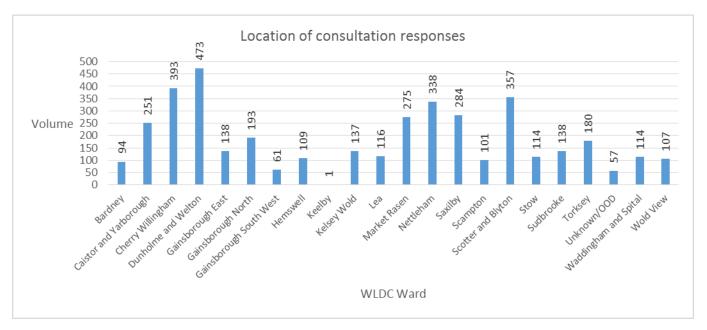


Chart 2: Location of consultation responses

¹ Population of 93,734 as per State of District 2017 report

- 1.04 The third question ascertained whether the respondents had a garden at their property. The majority (99.4%; 4,008) of respondents indicated that they did have a garden. Only a few responses (0.6%; 23) stated that there was no garden at their property.
- 1.05 The remaining section of this report contains analysis against the CGW specific questions.

What do residents do now with their garden waste?

- 1.06 Question four ascertained what residents currently do with their garden waste; the responses of which are shown in Chart 3. 76% (3,782) of respondents stated that they have a green bin which they put out regularly for collection and this helps to indicate that the majority of respondents was from residents who already regularly use the garden waste service.
- 1.07 Alongside regular bin use there are 19% (970) of respondents who compost their green garden waste at home.

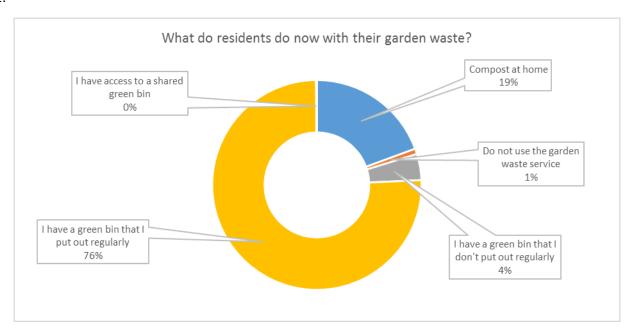


Chart 3: What do residents do with their garden waste?

How do you currently use your local Household Waste Recycling Centre?

1.08 Table 1 shows how respondents currently use their local Household Waste Recycling Centre (HWRC). 60% of respondents indicated that they do not use their local HWRC for garden waste whilst over a quarter of respondents (25.9%) take garden waste to the HWRC 1-4 times a year. This shows that the HWRC is not a popular solution for resident's garden waste disposal and helps to show the popularity of the current garden waste service.

Response	Volume	Percentage
I do not use my local Household Waste Recycling Centre for garden waste	2419	60.1%
I take garden waste to the Household Waste Recycling Centre 1-4 times each year	1043	25.9%
I take garden waste to my local Household Waste Recycling Centre more than 4 times each year;	565	14.0%
TOTAL	4027	

Table 1: How do you currently use your local HWRC?

"Given the circumstances, is it fairer to introduce a small charge to fund the garden waste service for only those that use it, rather than making all residents pay for it through increased Council Tax"

- 1.09 Currently the garden waste scheme is available free to all residents who have a need for the service however the purpose of this paper is to determine whether that is fair and appropriate. The consultation paper asked respondents whether it was fairer to introduce a small charge to fund this service for the use of residents who use it.
- 1.10 71% (2,842) of respondents stated that they strongly agree or agree with this charge whilst 17% (686) disagreed or strongly disagreed to the introduction of the charge. This is shown in Chart 4.

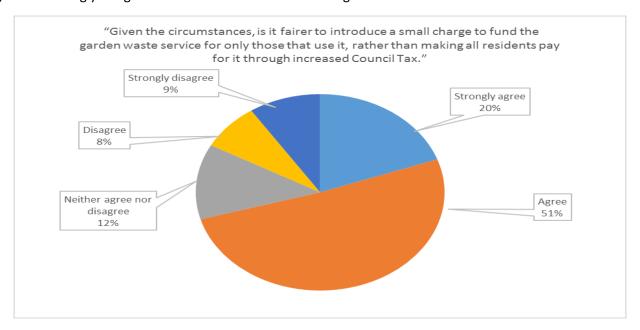


Chart 4: Is it fair to introduce a charge for the garden waste service?

If a chargeable garden waste service is implemented, how do you think you would deal with your garden waste?

1.11 The seventh question asked respondents to consider how they would deal with their garden waste if a charged service is introduced. 62% (3,111) of respondents stated that they would pay the annual fee for one bin and 10% (525) said that they would pay the annual fee and use more than one bin. This helps to show that there is the appetite for a charged service within the district. This is shown in chart 5.




Chart 5: What would you do with your garden waste?

If you think that you might like to subscribe to the service, please tell us which of the collection options you'd prefer.

1.12 The consultation exercise gave respondents four collection options to select for if the CGW is introduced. 41.6% (1,608) of respondents stated that they would prefer fortnightly collections between April and November which is how the current collection service is run. This is shown in Chart 6.

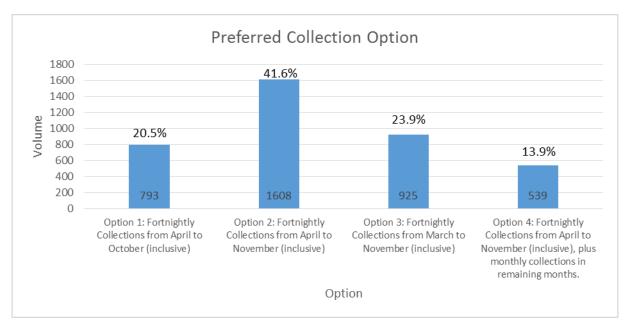


Chart 6: What collection option would you prefer?

Preferred method of payment

1.13 The final question asked what would be the preferred method of payment for a CGW. Just under half (47.9%; 1,851) of respondents said that they would prefer an on-line transaction whilst 28% (1,084) indicated that they would rather set up a Direct Debit for the charge. There was minimal demand for Post Office/PayPal payments as these constituted 5% (193) of responses. This is shown in Chart 7.

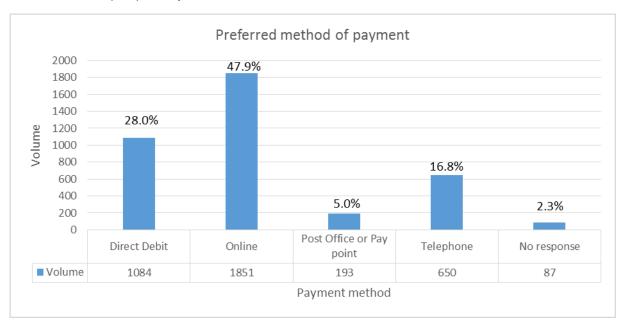


Chart 7: Preferred method of payment

Consultation comments

- 1.14 The consultation paper also allowed for respondents to leave comments regarding the proposal and this generated 1,111 comments. 38% of comments related to the respondent agreeing with a charge and stating that they would pay for the service whilst 13.8% (153) indicated that they thought the charge would result in an increase in fly-tipping throughout the district. 4.8% (53) stated that they disagreed with a charge being introduced.
- **1.15** A full list of consultation responses are shown within Table 2.

Category	Volume	Percentage
I agree with the charge/would pay for the service	422	38.0%
I expect this will cause an increase in fly-tipping	153	13.8%
We already pay enough Council Tax which should cover this service	128	11.5%
Additional bins	53	4.8%
Disagree with the charge	53	4.8%
You should add this cost into Council Tax rather than introducing it as an additional annual fee	51	4.6%
Not enough collection options	43	3.9%
Enforcement concerns	41	3.7%
Other options to save money should be considered	31	2.8%
A discount should be given to the elderly	29	2.6%
Bin crew compliment	26	2.3%
I would be prepared to pay less	13	1.2%
A discount should be given to those on low incomes	11	1.0%
A discount should be given to residents with disability	10	0.9%
There are none in X part of the district (eg Keelby)	10	0.9%
I want to pay in instalments	6	0.5%
I would expect a reduction in Council Tax if this goes ahead	6	0.5%
This will cause an increase in back yard burning	6	0.5%
I want fortnightly collections all year	4	0.4%
I don't mind taking my garden waste to a recycling centre	3	0.3%
Using cars uses more CO2 than Kerbside collections	3	0.3%
I don't have a suitable vehicle to transport my waste	2	0.2%
I object to a cost of £35	2	0.2%
I would be prepared to share a bin with my neighbour	2	0.2%
It's too far to use a recycling centre	2	0.2%
Don't drive or have access to a car	1	0.1%

Table 2: Consultation comments